WILLOUGHBY INDUSTRIES

LIGATURE-RESISTANT

DIVERTER VALVE

DVLR PART#: 701505

STANDARD FEATURES

- Willoughby (DVLR) Ligature-resistant Diverter Valve is designed to allow users to divert water between two shower heads.
- Specifically for use within mental & behavioral healthcare facilities.
- Recommended operational pressure, 35-70 PSI.

DISASSEMBLY

- 1. Unscrew Security Screw and remove Valve Handle and Insert (Insert will likely remain in handle).
- 2. While holding the Diverter Valve Body, unscrew the (2) Phillips Head Long Screws from the Valve Body tappings.
- 3. The Trim Ring and Mounting Bracket can be easily removed, and the DVLR is ready to be installed.

INSTALLATION

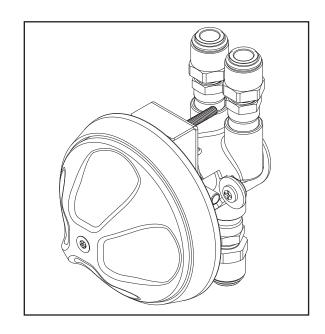
- 1. Allign Mounting Bracket (if completing a thin-wall installation) and Valve Body with mounting holes from the rear of the fixture.
- From the User Side, align the (2) Phillips Head Long Screws (included with valve body) and Trim Ring with the mounting holes.
- 3. Tighten Screws into the Valve Body tappings.
- 4. Install the Handle Insert and Valve Handle onto the end of the Valve Body stem, and secure with the Security Screw.
- 5. After thorough flushing, connect valve to water lines using either the 1/4" MPT Sweat Fittings or 3/8" PTC Fittings (both included).

OPERATION

- To use (DVLR) to change water delivery from one shower head to another, the user must turn off the water supply first.
- Once water is off, the user will then be able to use the (DVLR) to redirect water supply.

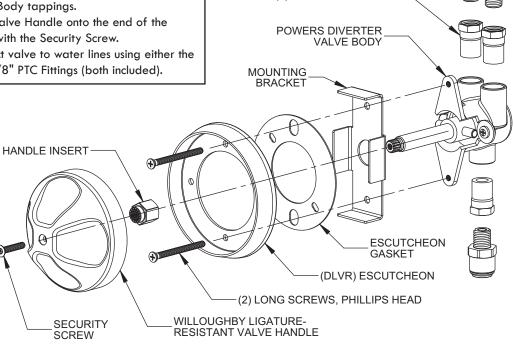
SEE FOLLOWING PAGE FOR VALVE DIMENSIONS AND PART NUMBERS

INSTALLATION AND **OPERATION MANUAL**



(3) P.T.C. FITTINGS

(3) SWEAT FITTINGS

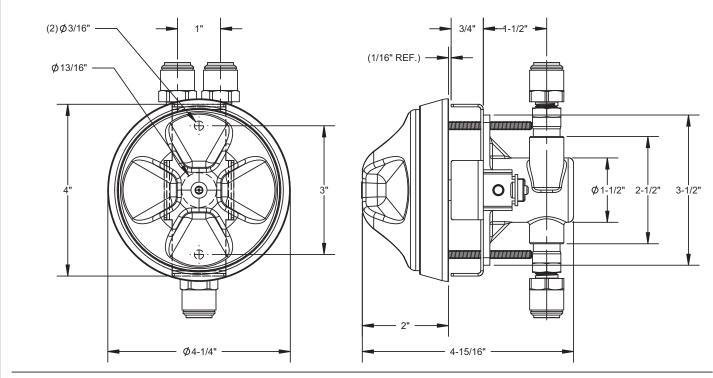


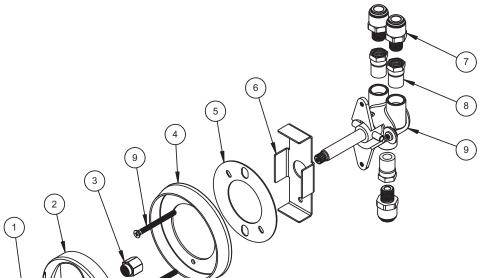


1.800.428.4065 TOLL FREE | www.willoughby-ind.com

© Rev. 2/2017 PAGE 1

(DVLR) DIVERTER VALVE: Dimensions & Part Numbers





ITEM #9 INCLUDES: DIVERTER VALVE BODY & (2) PHILLIPS HEAD LONG SCREWS

ITEM#	PART#	DESCRIPTION	QTY.
1	540013	SCREW #10-32 X 1" FH PIN TORX	1
2	701499	SHOWER HANDLE, LIGATURE RESISTANT HANDLE SET, WILLOUGHBY	1
3	701508	INSERT, BRASS, DVLR HANDLE	1
4	701510	ESCUTCHEON, DVLR, LIGATURE RESISTANT DIVERTER VALVE	1
5	320016	GASKET, SHOWER HANDLE ESCUTCHEON	1
6	S901959	BRACKET, DVLR, DIVERTER VALVE ASSM.	1
7	320429	TUBE FITTING, ADAPTOR, 3/8 TUBE X 1/4 MPT	3
8	701509	FITTING, SWEAT, 1/4-18 NPT X 1/2" TUBE	3
9	701506	DIVERTER VALVE, POWERS 3-WAY, DVLR	1

WILLOUGHBY

1.800.428.4065 TOLL FREE | www.willoughby-ind.com

PAGE 2 © Rev. 2/2017